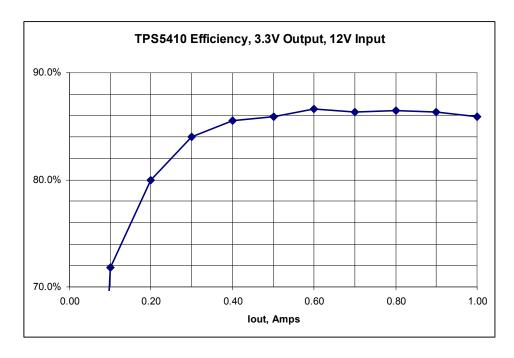


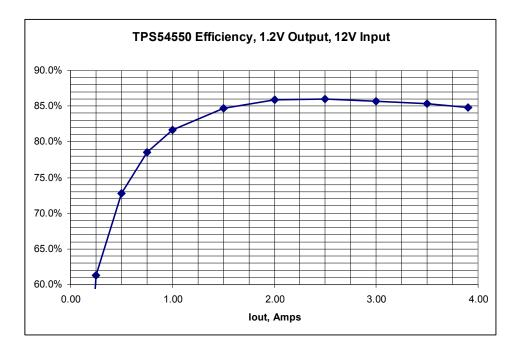
Date: 03/17	PMP3165.2_RevB_bom.xls					
Jate: 03/1/	7/2008	DMDO46	DE A DEV D DOM			
		PMP316	65.2 REV B BOM			
COUNT	RefDes	Value	Description	Size	Part Number	MFR
3	C12, C16, C30	100pF	Capacitor, Ceramic, 50V, C0G, 5%	603	Std	Std
1	C100	220pF	Capacitor, Ceramic, 50V, C0G, 5%	603	Std	Std
1	C29	3300pF	Capacitor, Ceramic, 50V, X7R, 10%	603	Std	Std
1	C2	0.01uF	Capacitor, Ceramic, 50V, X7R, 10%	603	Std	Std
1	C28	0.015uF	Capacitor, Ceramic, 50V, X7R, 10%	603	Std	Std
1	C27	0.047uF	Capacitor, Ceramic, 50V, X7R, 10%	603	Std	Std
1	C19	0.1uF	Capacitor, Ceramic, 50V, X7R, 10%	603	Std	Std
2	C8, C26	1uF	Capacitor, Ceramic, 10V, X5R, 20%	603	Std	Std
3	C5, C9, C25	10uF	Capacitor, Ceramic, 6.3V, X5R, 20%	603	Std	Std
0	C10	DNP				
3	C6, C20, C21	10uF	Capacitor, Ceramic, 16V, X5R, 20%	1206	C3216X5R1C106M	TDK
1	C4	100uF	Capacitor, POSCAP, 6.3V, 55milliohm, 20%	3528(B)	6TPB100MA	Sanyo
1	C11	68uF	Capacitor, POSCAP, 16V, 50milliohm, 20%	7343(D)	16TQC68M	Sanyo
2	C23, C24	330uF	Capacitor, POSCAP, 2V, 6milliohm, 20%	7343(D)	2TPF330M	Sanyo
1	D1	CCCCI	Diode, Schottky, 1A, 30V	SMA	MBRA130LT3	On Semi
4	J1, J2, J3, J6		Terminal Block, 2-pin, 6-A, 3.5mm	0.27 x 0.25	ED555/2DS	OST
1	L1	68uH	Inductor, SMT, 1.4A, 155milliohm	10x9.7mm	VLF10040T-680M1R4	TDK
1	L2	3.3uH	Inductor, SMT, 6.2A, 10.5milliohm	10x9.7mm	VLF10040T-3R3N6R2	TDK
1	Q1	0.00	MOSFET, N-ch, 30V, 11A, 11milliohm	SO8	Si4420BDY	Vishay
2	R16, R18	0	Resistor, Chip, 1/16W, 5%	603	Std	Std
1	R102	10	Resistor, Chip, 1/16W, 5%	603	Std	Std
1	R6	24	Resistor, Chip, 1/16W, 5%	603	Std	Std
2	R1, R14	49.9	Resistor, Chip, 1/16W, 1%	603	Std	Std
1	R12	549	Resistor, Chip, 1/16W, 1%	603	Std	Std
1	R8	1K	Resistor, Chip, 1/16W, 1%	603	Std	Std
1	R3	5.76K	Resistor, Chip, 1/16W, 1%	603	Std	Std
1	R7	6.19K	Resistor, Chip, 1/16W, 1%	603	Std	Std
1	R11	9.09K	Resistor, Chip, 1/16W, 1%	603	Std	Std
4	R2, R5, R10, R13	10K	Resistor, Chip, 1/16W, 1%	603	Std	Std
1	R100	28K	Resistor, Chip, 1/16W, 1%	603	Std	Std
1	R15	28.7K	Resistor, Chip, 1/16W, 1%	603	Std	Std
1	R101	56.2K	Resistor, Chip, 1/16W, 1%	603	Std	Std
1	R9	150K	Resistor, Chip, 1/16W, 1%	603	Std	Std
•	TP1, TP2, TP3, TP6, TP7,		1. too.oto., o.mp, 17. to 17, 170			0.0
9	TP12, TP15, TP17, TP20		Test Point, Red, Thru Hole Color Keyed	0.100 x 0.100	5000	Keystone
	TP4, TP5, TP8, TP9, TP18,			01100 % 01100		,
6	TP19		Test Point, Black, Thru Hole Color Keyed	0.100 x 0.100	5001	Keystone
1	U1		IC, 1-A Wide Input Range Step-Down SWIFT Converter	SO8	TPS5410D	TI
1	U2	1	IC, 250mA, Cap Free LDO, Adj	SON-8	TPS73201DRB	TI
1	U5	+	IC, Programmable 1.8V, Delay Time: 1.25ms to10s	SOT23-6	TPS3808G18DBVR	Ti
1	U3	1	IC, Programmable 1.6V, Delay Time: 1.25ms to 10s	SOT23-6	TPS3808G33DBVR	TI
	100	1	10, i rogrammable 3.3 v, Delay Time. 1.23ms to 105	30123-0	TPS54550PWP	TI

## **Efficiency**

The efficiency of the TPS 5410 converter with a 3.3V output and 12V input:



The efficiency of the TPS 54550 converter with a 1.2V output and a 12V input:

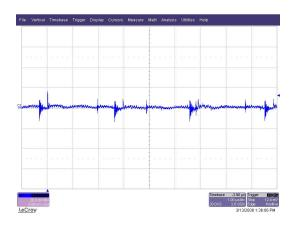


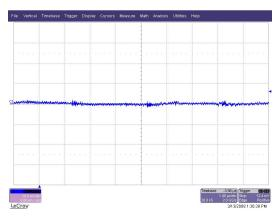
## Ripple and Noise

All ripple measurements taken with a 20MHz bandwidth and maximum loading

Output ripple/noise 3.3V output:

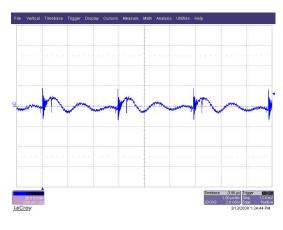
Output ripple/noise 1.8V output:

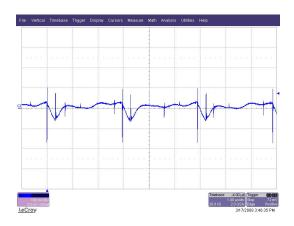




Output ripple/noise 1.2V output:

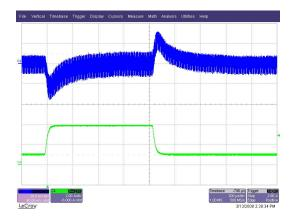
Input ripple/noise 12V input:





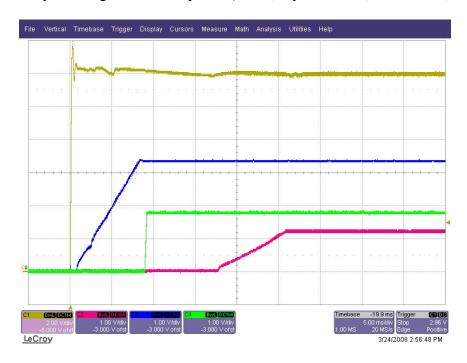
# **Dynamic Loading**

Dynamic load response 1.2V output:



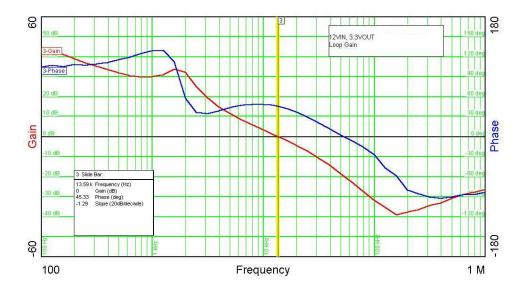
## **Turn On Response**

Output voltage turn-on response (traces, top to bottom, are: 12VIN, 3.3V, 1.8V, 1.2V):

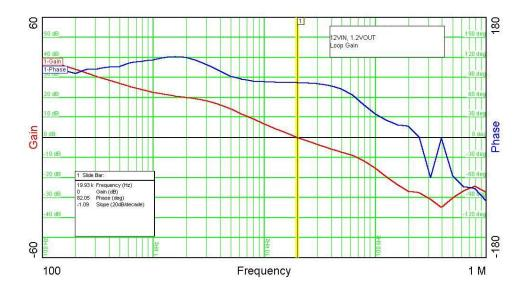


## **Stability Analysis (Loop Gain)**

The figure below is the loop gain of the TPS5410 converter with max load. The bandwidth is 13 KHz, the phase margin is 45 degrees, and the gain margin is 20dB.



The figure below is the loop gain of the TPS54550 converter with max load. The bandwidth is 20 KHz, the phase margin is 82 degrees, and the gain margin is 28dB.



### **IMPORTANT NOTICE**

Texas Instruments Incorporated and its subsidiaries (TI) reserve the right to make corrections, modifications, enhancements, improvements, and other changes to its products and services at any time and to discontinue any product or service without notice. Customers should obtain the latest relevant information before placing orders and should verify that such information is current and complete. All products are sold subject to TI's terms and conditions of sale supplied at the time of order acknowledgment.

TI warrants performance of its hardware products to the specifications applicable at the time of sale in accordance with TI's standard warranty. Testing and other quality control techniques are used to the extent TI deems necessary to support this warranty. Except where mandated by government requirements, testing of all parameters of each product is not necessarily performed.

TI assumes no liability for applications assistance or customer product design. Customers are responsible for their products and applications using TI components. To minimize the risks associated with customer products and applications, customers should provide adequate design and operating safeguards.

TI does not warrant or represent that any license, either express or implied, is granted under any TI patent right, copyright, mask work right, or other TI intellectual property right relating to any combination, machine, or process in which TI products or services are used. Information published by TI regarding third-party products or services does not constitute a license from TI to use such products or services or a warranty or endorsement thereof. Use of such information may require a license from a third party under the patents or other intellectual property of the third party, or a license from TI under the patents or other intellectual property of TI.

Reproduction of TI information in TI data books or data sheets is permissible only if reproduction is without alteration and is accompanied by all associated warranties, conditions, limitations, and notices. Reproduction of this information with alteration is an unfair and deceptive business practice. TI is not responsible or liable for such altered documentation. Information of third parties may be subject to additional restrictions

Resale of TI products or services with statements different from or beyond the parameters stated by TI for that product or service voids all express and any implied warranties for the associated TI product or service and is an unfair and deceptive business practice. TI is not responsible or liable for any such statements.

TI products are not authorized for use in safety-critical applications (such as life support) where a failure of the TI product would reasonably be expected to cause severe personal injury or death, unless officers of the parties have executed an agreement specifically governing such use. Buyers represent that they have all necessary expertise in the safety and regulatory ramifications of their applications, and acknowledge and agree that they are solely responsible for all legal, regulatory and safety-related requirements concerning their products and any use of TI products in such safety-critical applications, notwithstanding any applications-related information or support that may be provided by TI. Further, Buyers must fully indemnify TI and its representatives against any damages arising out of the use of TI products in such safety-critical applications.

TI products are neither designed nor intended for use in military/aerospace applications or environments unless the TI products are specifically designated by TI as military-grade or "enhanced plastic." Only products designated by TI as military-grade meet military specifications. Buyers acknowledge and agree that any such use of TI products which TI has not designated as military-grade is solely at the Buyer's risk, and that they are solely responsible for compliance with all legal and regulatory requirements in connection with such use.

TI products are neither designed nor intended for use in automotive applications or environments unless the specific TI products are designated by TI as compliant with ISO/TS 16949 requirements. Buyers acknowledge and agree that, if they use any non-designated products in automotive applications, TI will not be responsible for any failure to meet such requirements.

Following are URLs where you can obtain information on other Texas Instruments products and application solutions:

#### **Products Amplifiers** amplifier.ti.com Data Converters dataconverter.ti.com DSP dsp.ti.com Clocks and Timers www.ti.com/clocks Interface interface.ti.com Logic logic.ti.com Power Mgmt power.ti.com Microcontrollers microcontroller.ti.com www.ti-rfid.com RF/IF and ZigBee® Solutions www.ti.com/lprf

Applications	
Audio	www.ti.com/audio
Automotive	www.ti.com/automotive
Broadband	www.ti.com/broadband
Digital Control	www.ti.com/digitalcontrol
Medical	www.ti.com/medical
Military	www.ti.com/military
Optical Networking	www.ti.com/opticalnetwork
Security	www.ti.com/security
Telephony	www.ti.com/telephony
Video & Imaging	www.ti.com/video
Wireless	www.ti.com/wireless

Mailing Address: Texas Instruments, Post Office Box 655303, Dallas, Texas 75265 Copyright © 2008, Texas Instruments Incorporated