# **Capacitive touch and MSP microcontrollers**

A brief intro to capacitive touch and MSP's capacitive touch solutions

TEXAS INSTRUMENTS

**Pradhyum Ramkumar** Product Marketing Engineer MSP Microcontrollers

Texas Instruments

## What are capacitive buttons, sliders, wheels and proximity?

Capacitive buttons, sliders, wheels and proximity (BSWP), also known as mechanical button replacement (MBR) is a human machine interface technology using capacitive-sensing techniques. Capacitive BSWP uses touch-sensing electrodes that can be built into an existing PCB allowing for different shapes and sizes, thinner and more elegant designs without added cost. As the electrodes are not mechanical and mounted under plastic, glass or metal overlays, they are more reliable and easy to maintain.

Capacitive BSWP can be used in any HMI application. Some examples are shown in Figure 1.

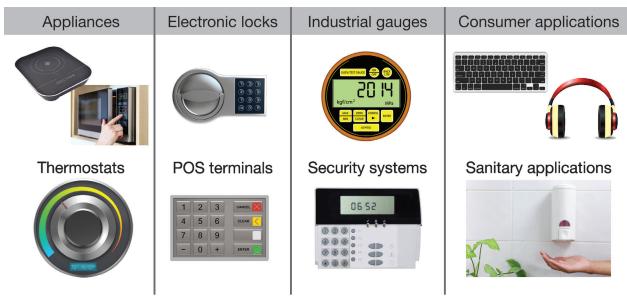
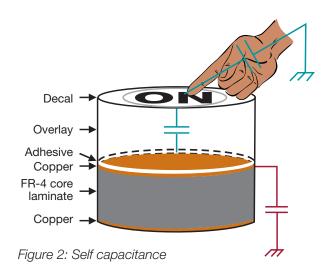


Figure 1: HMI applications for capacitive touch

## **Types of capacitance**

#### Self capacitance

This method of measuring changes in capacitance with respect to earth ground is commonly referred to as self-capacitance measurement. Capacitive sensing is performing a measurement to detect a capacitive change to a sensor element, which can be any conductive material (copper PCB plane, a wire, etc.). The change can be due to human



interaction (finger, ear, hand, etc.) This is often termed "capacitive touch" or "proximity." A user touches the top of the overlay. The overlay is an insulator, and acts as a dielectric between the user and the copper electrode. A touch causes the capacitance of the electrode to increase (typically 1–10pF),

#### **Mutual capacitance**

Mutual capacitance involves measuring a change in capacitance just like self-capacitance, with one big difference: we define both plates of the capacitor, instead of utilizing earth ground as the second plate. Note: Mutual capacitance may also be referred to as projected capacitance.

Mutual capacitance electrodes actually consist of two separate electrode structures, and they require two pins from the microcontroller—a transmit electrode and a receive electrode. When a user touches an area on the panel where a Tx meets an Rx, the mutual capacitance between those Tx and Rx electrodes is reduced. This is because the user's interaction has the effect of disturbing the electric field propagation between the two electrodes. Users are coupled to earth ground, and the human body is a conductor. Placing a finger in between two mutual capacitance electrodes has roughly the same effect as placing ground between them—it reduces electric field coupling between them, which reduces the capacitance. Typical changes in mutual capacitance due to a touch are small—usually less than 1pF.

### Comparison of MSP microcontrollers (MCUs) CapTIvate<sup>™</sup> touch technology verses capacitivetouch IOs

MSP MCU has offered button, sliders, wheels and proximity solution in the past using pin oscillator technology (also called Capacitive Touch IO). CapTlvate Touch technology is significant upgrade to legacy MSP430<sup>™</sup> capacitive touch as shown in the table on the following page.

To learn more about CapTlvate Touch technology visit **www.ti.com/captivate**.

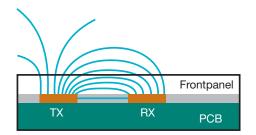
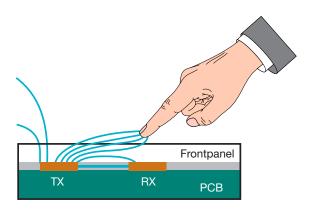


Figure 3: Mutual capacitance



Feature	CapTlvate™ touch technology	MSP430 <sup>™</sup> capacitive touch IOs
Technology	Charge transfer	Pin oscillator
Noise performance	Frequency hopping, dedicated oscillator for better noise performance to meet EMC standards— IEC61000-4-6, IEC61000-4-4, IEC61000-4-2	No
Scan times	500 $\mu sec$ for 4 electrodes (64× faster)	32 msec for 4 electrodes
Capacitance measurement	Self, Mutual, Both	Only self
System design	CapTlvate technology library in ROM Dedicated timers/oscillators/regulators	Library in Flash Library uses MCU timers
Tuning	Design Center, real-time, tune all sensors	Manual, tuning
Zero CPU wake on touch	Yes	No
MSP devices supported	MSP430FR2633 MSP430FR2533 MSP430FR2632 MSP430FR2532	MSP430G2xx2 MSP430G2xx3 MSP430G2xx5 MSP430FR58xx MSP430FR59xx MSP430FR4xx MSP430F5xx MSP432P401

Important Notice: The products and services of Texas Instruments Incorporated and its subsidiaries described herein are sold subject to TI's standard terms and conditions of sale. Customers are advised to obtain the most current and complete information about TI products and services before placing orders. TI assumes no liability for applications assistance, customer's applications or product designs, software performance, or infringement of patents. The publication of information regarding any other company's products or services does not constitute TI's approval, warranty or endorsement thereof.

CapTivate and MSP430 are trademarks of Texas Instruments. All other trademarks are the property of their respective owners.



#### IMPORTANT NOTICE FOR TI DESIGN INFORMATION AND RESOURCES

Texas Instruments Incorporated ('TI") technical, application or other design advice, services or information, including, but not limited to, reference designs and materials relating to evaluation modules, (collectively, "TI Resources") are intended to assist designers who are developing applications that incorporate TI products; by downloading, accessing or using any particular TI Resource in any way, you (individually or, if you are acting on behalf of a company, your company) agree to use it solely for this purpose and subject to the terms of this Notice.

TI's provision of TI Resources does not expand or otherwise alter TI's applicable published warranties or warranty disclaimers for TI products, and no additional obligations or liabilities arise from TI providing such TI Resources. TI reserves the right to make corrections, enhancements, improvements and other changes to its TI Resources.

You understand and agree that you remain responsible for using your independent analysis, evaluation and judgment in designing your applications and that you have full and exclusive responsibility to assure the safety of your applications and compliance of your applications (and of all TI products used in or for your applications) with all applicable regulations, laws and other applicable requirements. You represent that, with respect to your applications, you have all the necessary expertise to create and implement safeguards that (1) anticipate dangerous consequences of failures, (2) monitor failures and their consequences, and (3) lessen the likelihood of failures that might cause harm and take appropriate actions. You agree that prior to using or distributing any applications. TI has not conducted any testing other than that specifically described in the published documentation for a particular TI Resource.

You are authorized to use, copy and modify any individual TI Resource only in connection with the development of applications that include the TI product(s) identified in such TI Resource. NO OTHER LICENSE, EXPRESS OR IMPLIED, BY ESTOPPEL OR OTHERWISE TO ANY OTHER TI INTELLECTUAL PROPERTY RIGHT, AND NO LICENSE TO ANY TECHNOLOGY OR INTELLECTUAL PROPERTY RIGHT OF TI OR ANY THIRD PARTY IS GRANTED HEREIN, including but not limited to any patent right, copyright, mask work right, or other intellectual property right relating to any combination, machine, or process in which TI products or services are used. Information regarding or referencing third-party products or services does not constitute a license to use such products or services, or a warranty or endorsement thereof. Use of TI Resources may require a license from a third party under the patents or other intellectual property of the third party, or a license from TI under the patents or other intellectual property of TI.

TI RESOURCES ARE PROVIDED "AS IS" AND WITH ALL FAULTS. TI DISCLAIMS ALL OTHER WARRANTIES OR REPRESENTATIONS, EXPRESS OR IMPLIED, REGARDING TI RESOURCES OR USE THEREOF, INCLUDING BUT NOT LIMITED TO ACCURACY OR COMPLETENESS, TITLE, ANY EPIDEMIC FAILURE WARRANTY AND ANY IMPLIED WARRANTIES OF MERCHANTABILITY, FITNESS FOR A PARTICULAR PURPOSE, AND NON-INFRINGEMENT OF ANY THIRD PARTY INTELLECTUAL PROPERTY RIGHTS.

TI SHALL NOT BE LIABLE FOR AND SHALL NOT DEFEND OR INDEMNIFY YOU AGAINST ANY CLAIM, INCLUDING BUT NOT LIMITED TO ANY INFRINGEMENT CLAIM THAT RELATES TO OR IS BASED ON ANY COMBINATION OF PRODUCTS EVEN IF DESCRIBED IN TI RESOURCES OR OTHERWISE. IN NO EVENT SHALL TI BE LIABLE FOR ANY ACTUAL, DIRECT, SPECIAL, COLLATERAL, INDIRECT, PUNITIVE, INCIDENTAL, CONSEQUENTIAL OR EXEMPLARY DAMAGES IN CONNECTION WITH OR ARISING OUT OF TI RESOURCES OR USE THEREOF, AND REGARDLESS OF WHETHER TI HAS BEEN ADVISED OF THE POSSIBILITY OF SUCH DAMAGES.

You agree to fully indemnify TI and its representatives against any damages, costs, losses, and/or liabilities arising out of your noncompliance with the terms and provisions of this Notice.

This Notice applies to TI Resources. Additional terms apply to the use and purchase of certain types of materials, TI products and services. These include; without limitation, TI's standard terms for semiconductor products <a href="http://www.ti.com/sc/docs/stdterms.htm">http://www.ti.com/sc/docs/stdterms.htm</a>), evaluation modules, and samples (<a href="http://www.ti.com/sc/docs/stdterms.htm">http://www.ti.com/sc/docs/stdterms.htm</a>), evaluation

Mailing Address: Texas Instruments, Post Office Box 655303, Dallas, Texas 75265 Copyright © 2017, Texas Instruments Incorporated