# 1) Startup

The waveform below shows the 1.2V output voltage(in green, 500mV/div) starting up with the sudden application of Vin of 9V (in pink, 5V/div). The time scale is 2ms/div.

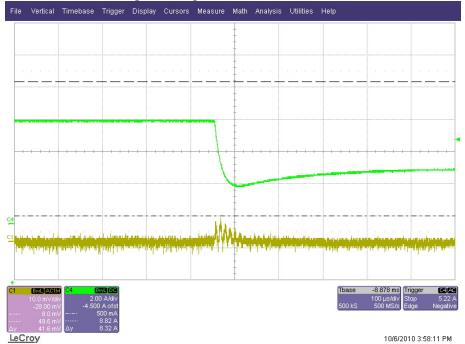


## 2) Output Transients

The waveform below shows the output voltage(in yellow, 10mV/div) after a 50% load-step of the output current(in green, 2A/div) from 5A to 10A. The timescale is 100us/div and the input voltage is 9V.



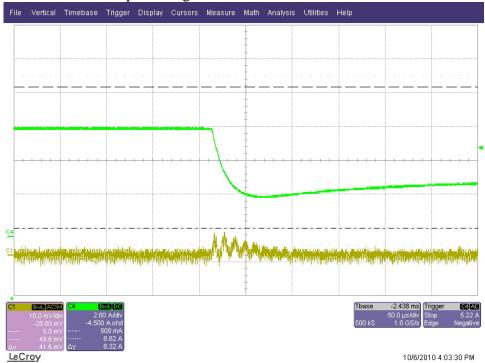
The waveform below shows the output voltage(in yellow, 10mV/div) after a 50% load-step of the output current(in green, 2A/div) from 10A to 5A. The timescale is 100us/div and the input voltage is 9V.



The waveform below shows the output voltage(in yellow, 10mV/div) after a 50% load-step of the output current(in green, 2A/div) from 5A to 10A. The timescale is 100us/div and the input voltage is 12.6V.

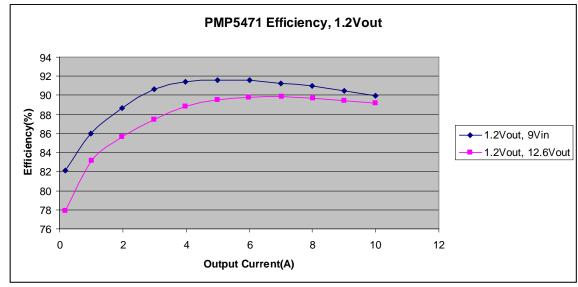


The waveform below shows the output voltage(in yellow, 10mV/div) after a 50% load-step of the output current(in green, 2A/div) from 10A to 5A. The timescale is 50us/div and the input voltage is 12.6V.

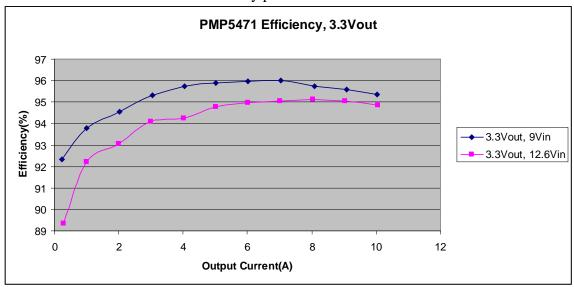


## 3) Efficiency

The waveforms below are the efficiency plots for 9Vin and 12.6Vin with 1.2Vout.

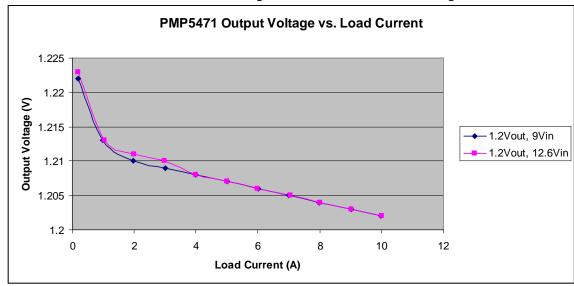


The waveforms below are the efficiency plots for 9Vin and 12.6Vin with 3.3Vout.

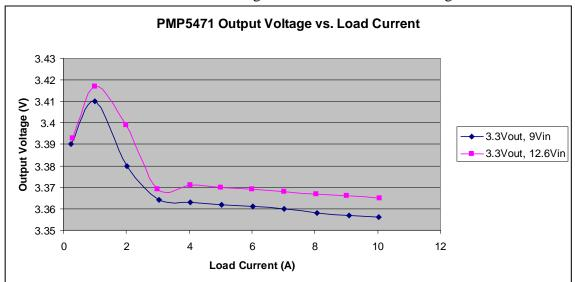


# 4) Load Regulation

The waveform below shows the load regulation for the 1.2Vout configuration.



The waveform below shows the load regulation for the 3.3Vout configuration.



#### IMPORTANT NOTICE AND DISCLAIMER

TI PROVIDES TECHNICAL AND RELIABILITY DATA (INCLUDING DATASHEETS), DESIGN RESOURCES (INCLUDING REFERENCE DESIGNS), APPLICATION OR OTHER DESIGN ADVICE, WEB TOOLS, SAFETY INFORMATION, AND OTHER RESOURCES "AS IS" AND WITH ALL FAULTS, AND DISCLAIMS ALL WARRANTIES, EXPRESS AND IMPLIED, INCLUDING WITHOUT LIMITATION ANY IMPLIED WARRANTIES OF MERCHANTABILITY, FITNESS FOR A PARTICULAR PURPOSE OR NON-INFRINGEMENT OF THIRD PARTY INTELLECTUAL PROPERTY RIGHTS.

These resources are intended for skilled developers designing with TI products. You are solely responsible for (1) selecting the appropriate TI products for your application, (2) designing, validating and testing your application, and (3) ensuring your application meets applicable standards, and any other safety, security, or other requirements. These resources are subject to change without notice. TI grants you permission to use these resources only for development of an application that uses the TI products described in the resource. Other reproduction and display of these resources is prohibited. No license is granted to any other TI intellectual property right or to any third party intellectual property right. TI disclaims responsibility for, and you will fully indemnify TI and its representatives against, any claims, damages, costs, losses, and liabilities arising out of your use of these resources.

TI's products are provided subject to TI's Terms of Sale (https://www.ti.com/legal/termsofsale.html) or other applicable terms available either on ti.com or provided in conjunction with such TI products. TI's provision of these resources does not expand or otherwise alter TI's applicable warranties or warranty disclaimers for TI products.

Mailing Address: Texas Instruments, Post Office Box 655303, Dallas, Texas 75265 Copyright © 2021, Texas Instruments Incorporated